DERIV

FasaPay

Features fast deposits and withdrawals, low fees, and downloadable transaction history.

Currency
USD

Processing time
Deposits: Instant
Withdrawals: 1 working day

Min-max deposit
5-10,000

Min-max withdrawal
5-10,000

How to make a deposit

Step 1 Log in to your Deriv USD account and click on Cashier.

Step 2 Click on Deposit and select FasaPay.

Step 3 Enter the amount you wish to deposit and your FasaPay account ID, then click on Next.

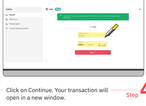

Step 4 Click on Continue. Your transaction will open in a new window.

Step 5 Enter your FasaPay account credentials.

Step 6 You will receive a confirmation PIN in your email to log in to your FasaPay account.

Step 7 Enter the PIN from the email and click on Process.

Step 8 Review the transaction form and click on Process.

Step 9 You will receive a confirmation message in your FasaPay account for your successful deposit.

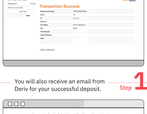

Step 10 You will also receive an email from Deriv for your successful deposit.

How to make a withdrawal

Step 1 Log in to your Deriv USD account and select Cashier.

Step 2 Choose Withdrawal and click on Request authentication email.

Step 3 You will receive an email to verify your withdrawal request. Click on Yes, it's me! or copy and paste the link into your browser.

Step 4 Enter the amount you wish to withdraw and select FasaPay.

Step 5 Enter your FasaPay account number and click on Request payout.

Step 6 You will then receive a payout request confirmation message.

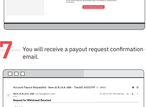

Step 7 You will receive a payout request confirmation email.

Step 8 You will also receive an email notification for your successful withdrawal.

For assistance, email us at support@deriv.com.

Products offered by Deriv (FX) Ltd are not available in your country of residence, nationality or place of business or to persons to whom such products are not to be offered.